### LASER DISTANCE SENSORS WITH TIME OF FLIGHT MEASUREMENT





Visible red laser emission



- · High precision and speed
- Proximity measurement range scalable from 0 to 7 m
- Retroreflex measurement range reaching 20 or 100 m on reflector
- · 4 digit display and RS485 serial interface

# **S80 SERIES**

The **\$80** series, in the compact sturdy metal housing, offers innovative class 2 laser distance sensors with time of flight measurement. This technology, based on the measurement of the time between the emission and receipt of the laser light pulses, effects accurate distance detection.

The **\$80-Y0** and **\$80-YL0** sensors function as proximity on respectively a 0.3 - 4 m distance, or from 0.3 to 7 m with scalable range, in object positioning or detection applications, for example as double-threshold background suppression on long distance.

The **\$80-Y1** and **\$80-Y2** sensors, with operating distances reaching 20 or 100 m, function as retroflex measuring the distance from a reflector mounted on the object to detect and are ideal for position applications in automatic warehouses or material handling lines in general.

All models have two switching outputs, available in both the NPN and PNP models, that can be set at different distances, while the measurement value is supplied on the 4-20 mA analogue output and RS485 serial interface; the latter can be also used to set all the parameters.

Moreover the **S80-YL0** version offers the possibility to scale the 4-20 mA analogue output. This feature allows to set the minimum and maximum values of the operating distance and link the minimum and maximum current.

A 4-digit display visualises the distance, as well as all the parameters that can be set with the three push-buttons.



# **DISTANCE SENSORS**

The laser distance sensors with time of flight measurement are suitable for long distance measurements offering constant performances on the entire range. The resolution represents the minimum dimension, smallest target movement detected by the sensor.

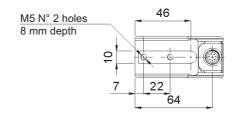
The linearity indicates the maximum deviation the analogue output respect to the ideal value and is expressed in percentage of full range.

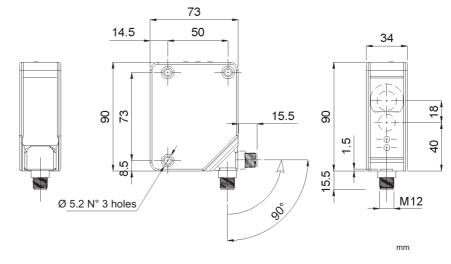
Whereas the temperature drift indicates the maximum deviation relation to the sensor temperature variation and is expressed in mm/°C.

Lastly, the repeatibility represents the variation interval of the measurement made different times on the target at the same distance.

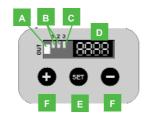


### **DIMENSIONS**





### **INDICATORS AND SETTINGS**



- Output 'OR' function LED
- Output status LED
- Response time LED
- 4-digit display
- SETpush-button
- +/- selection push-buttons
- Alarm LED
- M12 connector output, orientable on 2 positions

## **ACCESSORIES**

For dedicated accessories refer to the ACCESSORIES section of this catalogue.

Refer also to Connectors and Fixing Brackets of the General Catalogue.

### **CONNECTIONS**



S80L-Y

# OUTPUT 2 OUTPUT 1 (YELLOW) ANAL. OUTPUT (BLUE) Rx/Tx 30 Vdc

NOTE: the wire colours refer to the cables manufactured according to the European standard



### **TECHNICAL DATA**

Direct measurement range 1:	0.3 - 4 m (Y0), 0.3 - 7 m scalable (YL0)		
	: 0.3 - 20.3 m (Y1), 0.3 - 100.3 m (Y2)		
Digital resolution:	0.9 mm (Y0), 0.4 mm (YL0),		
	0.6 mm (Y1), 6 mm (Y2)		
Linearity:	0.3% (Y0/YL0), 0.25% (Y1), 0.15% (Y2)		
Temperature drift:	±0.6 mm/°C (Y0/YL0),		
	±1.5 mm/°C (Y1), ±2 mm/°C (Y2)		
Repeatability 3:	3 mm @ 4 m (Y0 NORM/YL0), 3 mm @ 4 m (Y0 FAST),		
	7 mm @ 7 m (YL0), 10 mm @ 20 m (Y1),		
	10 mm @ 100 m (Y2)		
Switching output hysteresis <sup>3</sup> :	5 mm (Y0/YL0), 25 mm (Y1), 40 mm (Y2)		
Power supply:	15 30 Vdc (limit values)		
Ripple:	2 Vpp max.		
Consumption:	110 mA max. @ 24 Vdc		
Light emission:	red Laser 665 nm, class 2		
Setting:	SET push-button		
	+/- push-button		
Indicators (on command panel):	4-digit display		
	yellow OUTPUT LED		
	green OUTPUT STATUS LED		
	green FAST mode LED		
Indicators (on front):	vellow OUTPUT LED		
	red ALARM LED		
Output type:	2 PNP NO or 2 NPN NO		
	4 20 mA analogue		
Output current:	≤ 100 mA		
Saturation voltage:	≤ 2 V		
Response time:	5 ms (NORMAL)		
-	1 ms (FAST)		
Switching frequency:	100 Hz (NORMAL)		
	500 Hz (FAST)		
Timing function:	selectable between 5, 10, 20, 30 e 40 ms		
Auxiliary functions:	synchronism (SYNC)		
	keylock <sup>4</sup>		
	RS485 serial interface		
Connection:	M12 8-pole connector 5		
Electrical protection:	class 2		
Mechanical protection:	IP67		
Protection devices:	A, B <sup>6</sup>		
Housing material:	aluminium		
Lens material:	glass		
Weight:	330 g max.		
Operating temperature:	-10 +50°C		
Storage temperature:	-25 +70°C		
Reference standard:	EN 60947-5-2, EN 60825-1		

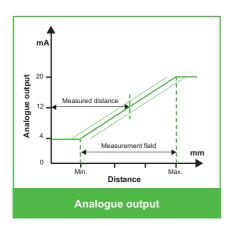
### **TECHNICAL NOTES**

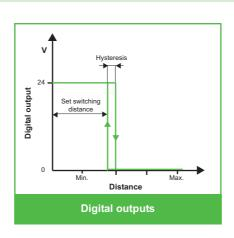
- <sup>1</sup> On target 90% white to 18% grey
- <sup>2</sup> On reflector R80
- $^{3}$  In Normal mode with 5 ms response time
- <sup>4</sup> Active with SYNC wire connected to + Vdc for at least 1 s at powering
- <sup>5</sup> Connector can be blocked in two positions
- <sup>6</sup> A reverse polarity protection B overload and short-circuit protection

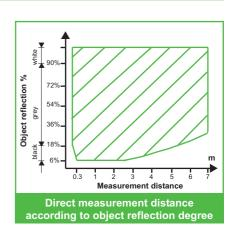




### **DETECTION DIAGRAMS**







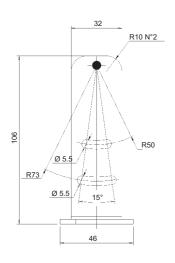


### **MODEL SELECTION AND ORDER INFORMATION**

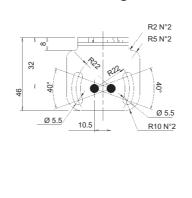
MODEL	MAX. DISTANCE	REFLECTOR	CONNECTION	OUTPUT	N° ORDER
S80-MH-5-Y09-PPIZ	4 m	no	M12 connector	PNP	951501000
S80-MH-5-Y09-NNIZ	4 m	no	M12 connector	NPN	951501010
S80-MH-5-YL09-PPIZ	7 m	no	M12 connector	PNP	951501060
S80-MH-5-YL09-NNIZ	7 m	no	M12 connector	NPN	951501070
S80-MH-5-Y19-PPIZ	20 m	yes *	M12 connector	PNP	951501020
S80-MH-5-Y19-NNIZ	20 m	yes *	M12 connector	NPN	951501030
S80-MH-5-Y29-PPIZ	100 m	yes *	M12 connector	PNP	951501040
S80-MH-5-Y29-NNIZ	100 m	yes *	M12 connector	NPN	951501050

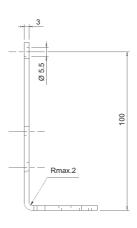
<sup>\*</sup> supplied with the sensor

### **ACCESSORIES**

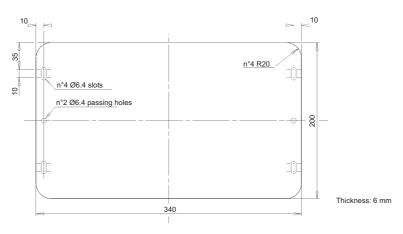


### ST-5037 fixing bracket





### **R80** reflector



mm

### **ACCESSORY SELECTION AND ORDER INFORMATION**

MODEL	DESCRIPTION	N° ORDER		
ST-5037	'L' shaped fixing bracket	95ACC2260		
R80 *	S80 distance sensor reflector	95A151210		
Refer also to Accessories for Sensors				
CS-A1-06-B-03	M12 8-pole conn. with 3 m unshielded cable	95ACC2230		
CS-A1-06-B-05	M12 8-pole conn. with 5 m unshielded cable	95ACC2240		
CS-A1-06-B-10	M12 8-pole conn. with 10 m unshielded cable	95ACC2250		

<sup>\*</sup> supplied with the sensor

### Distributed by:

# HEADQUARTERS

### **DATASENSOR SpA**

via Lavino, 265 - 40050 Monte San Pietro, BO - Itay Tel. +39 051/6765611 • Fax +39 051/6759324 www.datasensor.com • e-mail info@datasensor.com

Datasensor SpA endeavours to continuously improve and renew its products; for this reason the technical data and contents of this catalogue may undergo variations without prior notice. For correct installation and use Datasensor SpA can guarantee only the data indicated in the instruction manual supplied with the products.

# DISTANCE SENSORS