2.0x1.25mm PHOTOTRANSISTOR

Part Number: APT2012P3BT

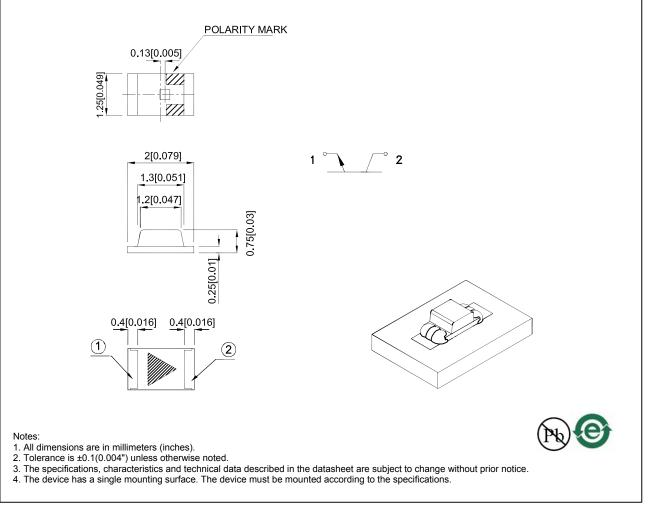
Features

- 2.0mmx1.25mm SMD LED,0.75mm thickness.
- Mechanically and spectrally matched to infrared emitting LED lamp.
- Package: 2000pcs / reel .
- Blue transparent lens.
- Moisture sensitivity level : level 3.
- RoHS compliant.

Description

Made with NPN silicon phototransistor chips.

Package Dimensions



SPEC NO: DSAH3784 APPROVED: Wynec REV NO: V.8 CHECKED: Allen Liu DATE: OCT/07/2016 DRAWN: L.T.Zhang PAGE: 1 OF 5 ERP: 1203001828

Electrical / Optical Characteristics at TA=25°C						
Symbol	Parameter	Min.	Тур.	Max.	Units	Test Conditions
VBR CEO	Collector-to-Emitter Breakdown Voltage	30			v	Ic=100uA Ee=0mW/cm ²
VBR ECO	Emitter-to-Collector Breakdown Voltage	5			v	IE=100uA Ee=0mW/cm ²
VCE (SAT)	Collector-to-Emitter Saturation Voltage			0.8	v	Ic=2mA Ee=20mW/cm ²
I CEO	Collector Dark Current			100	nA	Vce=10V Ee=0mW/cm ²
Tr	Rise Time (10% to 90%)		15		us	Vce = 5V Ic=1mA RL=1000Ω
TF	Fall Time (90% to 10%)		15		us	
I (ON)	On State Collector Current	0.1	0.3		mA	V_{CE} = 5V Ee=1mW/cm ² λ =940nm
λ0.1	Range of spectral bandwidth	670		1070	nm	
λр	Wavelength of peak sensitivity		940		nm	
201/2	Angle of half sensitivity		160		deg	

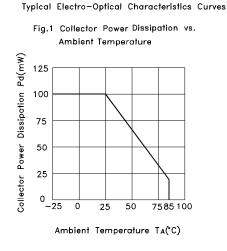
Absolute Maximum Ratings at TA=25°C

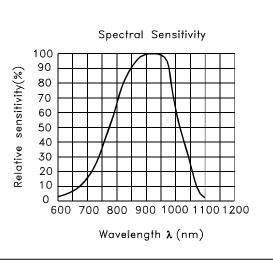
Parameter	Max.Ratings		
Collector-to-Emitter Voltage	30V		
Emitter-to-Collector Voltage	5V		
Power Dissipation at (or below) 25°C Free Air Temperature	100mW		
Operating Temperature	-40°C To +85°C		
Storage Temperature	-40°C To +85°C		

Note:

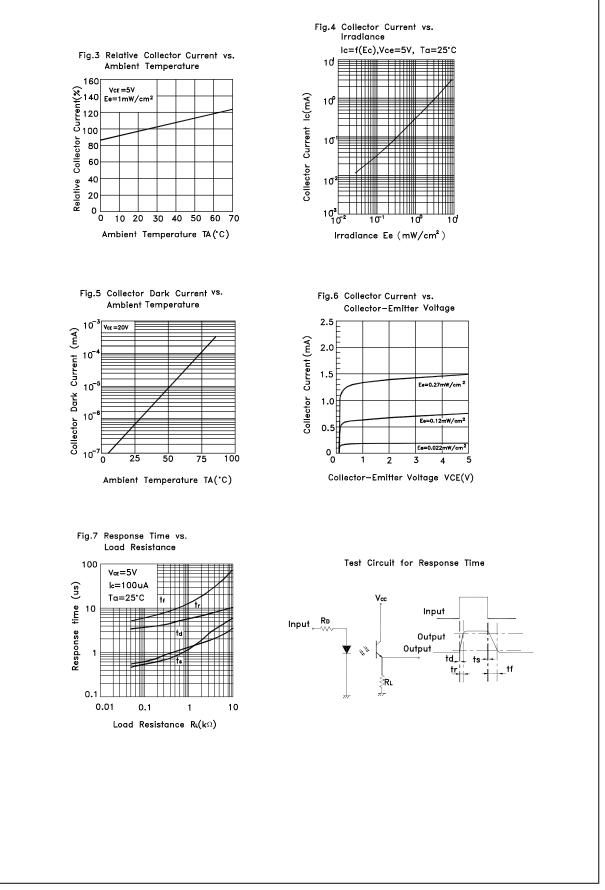
 Relative humidity levels maintained between 40% and 60% in production area are recommended to avoid the build-up of static electricity – Ref JEDEC/JESD625-A and JEDEC/J-STD-033.

APT2012P3BT



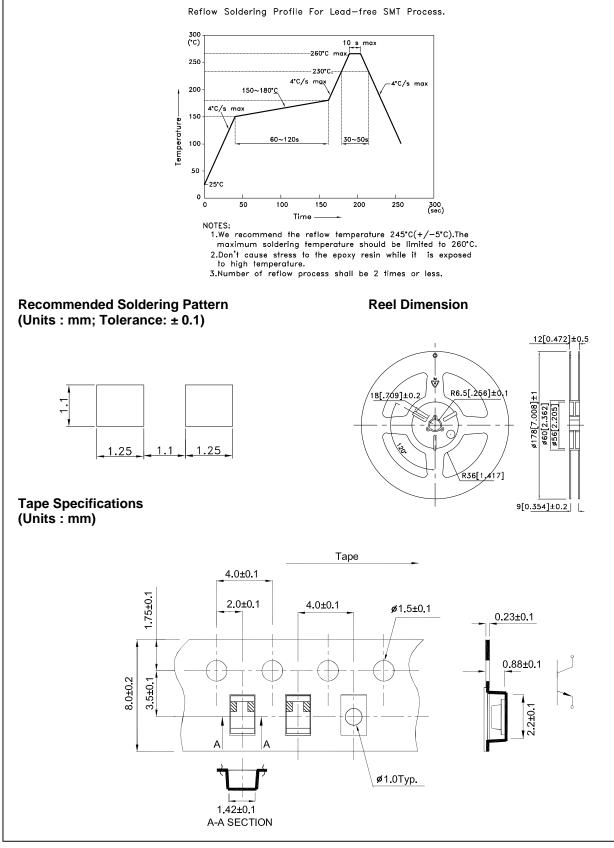


REV NO: V.8 CHECKED: Allen Liu DATE: OCT/07/2016 DRAWN: L.T.Zhang

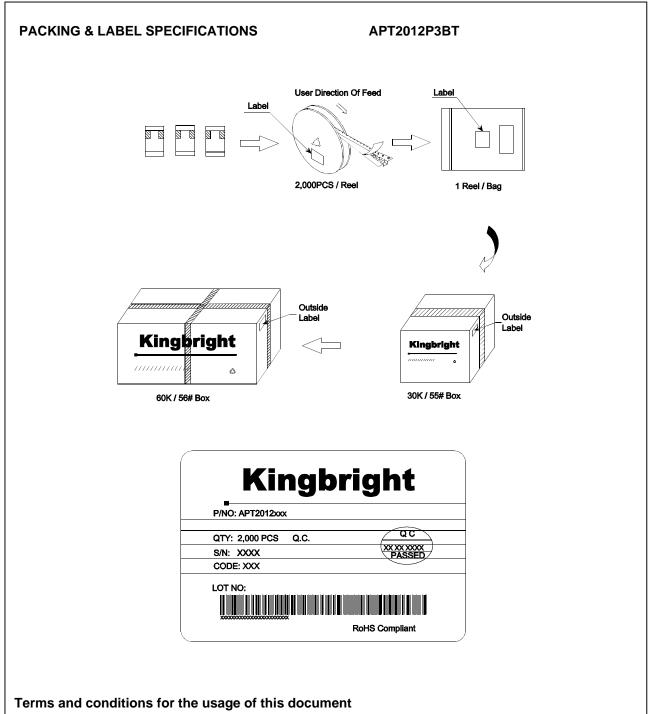


APT2012P3BT

Reflow soldering is recommended and the soldering profile is shown below. Other soldering methods are not recommended as they might cause damage to the product.



REV NO: V.8 CHECKED: Allen Liu DATE: OCT/07/2016 DRAWN: L.T.Zhang



- 1. The information included in this document reflects representative usage scenarios and is intended for technical reference only.
- 2. The part number, type, and specifications mentioned in this document are subject to future change and improvement without notice. Before production usage customer should refer to the latest datasheet for the updated specifications.
- 3. When using the products referenced in this document, please make sure the product is being operated within the environmental and electrical limits specified in the datasheet. If customer usage exceeds the specified limits, Kingbright will not be responsible for any subsequent issues.
- 4. The information in this document applies to typical usage in consumer electronics applications. If customer's application has special reliability requirements or have life-threatening liabilities, such as automotive or medical usage, please consult with Kingbright representative for further assistance.
- 5. The contents and information of this document may not be reproduced or re-transmitted without permission by Kingbright.
- 6. All design applications should refer to Kingbright application notes available at http://www.KingbrightUSA.com/ApplicationNotes

DATE: OCT/07/2016 DRAWN: L.T.Zhang