Measures: 5.00 x 3.00 x 1.50"

- 275 W AC-DC / 3" X 5" FOOTPRINT
- UP TO 91% EFFICIENCY
- HIGH POWER DENSITY: OVER 12 W / in³
- ALL OUTPUTS MAY BE PARALLELED
- REMOTE ON / OFF
- 5W 5V STANDBY SUPPLY
- UNIVERSAL AC INPUT
- ACTIVE PFC (90 264 VAC)
- BUILT IN OR-ING MOSFET FOR N, N+1
- ACTIVE INRUSH CURRENT PROTECTION
- RoHS COMPLIANT
- PMBus™ INTERFACE FOR DIGITAL POWER MANAGEMENT (OPTIONAL)

POWER SUPPLY DESIGN LEADER

N2Power™ leads the power density race with its small, high efficiency XL275 Series AC-DC power supplies. Our advanced technology



TWICE THE POWER IN HALF THE SPACE

yields a very small footprint, reduces wasted power, and offers the highest power density in its class. This efficient design means reduced energy costs, a greater return on your investment, greater reliability and longer product life.

ADVANCED DIGITAL CONTROLLER

The XL275 is the first power supply in this class to use a dedicated digital microcontroller to supervise the unit's operation. The microcontroller monitors the following parameters:

- DC voltage on the bulk capacitor (supplied by the AC mains)
- Output voltage
- Output current
- Auxiliary 12V output voltage
- Transformer temperature
- Ambient temperature
- · Fan tachometer

The microcontroller enables the main output whenever all of the required startup conditions are met, and shuts it down upon command, loss of input power or whenever excessive loads or temperatures are sensed. It always provides advanced warning of an impending shutdown before output power is lost.

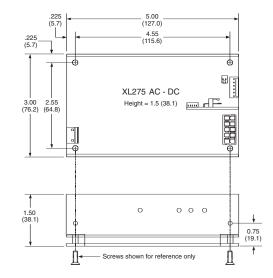
PMBus™ OPTION

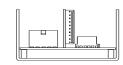
An optional PMBus™ digital communications interface is available to allow up to four

Typical Mechanical Drawing:

Inches (millimeters), connectors and pinouts may vary with model.

Refer to XL275 Product Specification for complete information.





XL275s to communicate over the same bus using the PMBus™ protocol. This interface allows routine remote control of the main outputs and the 12V fans. The host can also query the microcontroller for its output voltage

and current plus the ambient and transformer temperatures and fan tachometer speed. Because it is programmable, the microcontroller code can be customized to meet unique OEM requirements.

specifications are subject to change without notice. It is responsibility of each customer to thoroughly test each product and part number under their unique parameters and environments to ensure a product will work properly and reliable



Measures: 5.00 x 3.00 x 1.50'

MODEL	PART Number	OUTPUT	VOLTAGE	REGULATION (%)	MAXIMUM CURRENT (A)	RIPPLE & Noise (P-P)
XL275-12 XL275-12 CS	400029-02-1 400029-01-3	V1	12	±3	22.9	100 mV
		V2	12	±5	1.0	80 mV
		V3	5sb	±5	1.0	50 mV
XL275-15 XL275-15 CS	400029-05-4 400029-03-9	V1	15	±3	18.3	150 mV
		V2	12	±5	1.0	80 mV
		V3	5sb	±5	1.0	50 mV
XL275-16 XL275-16 CS	400029-06-2 400029-04-7	V1	16	±3	17.1	150 mV
		V2	12	±5	1.0	80 mV
		V3	5sb	±5	1.0	50 mV
XL275-18 XL275-18 CS	400029-07-0 -	V1	18	±3	15.3	200 mV
		V2	12	±5	1.0	80 mV
		V3	5sb	±5	1.0	50 mV
XL275-24 XL275-24 CS	400030-02-9	V1	24	±3	11.5	200 mV
		V2	12	±5	1.0	80 mV
		V3	5sb	±5	1.0	50 mV
	400032-06-6 400032-05-8	V1	28	±3	9.8	200 mV
XL275-28 XL275-28 CS		V2	12	±5	1.0	80 mV
		V3	5sb	±5	1.0	50 mV
XL275-36 XL275-36 CS	400035-02-8 400035-01-0	V1	36	±3	7.6	200 mV
		V2	12	±5	1.0	80 mV
		V3	5sb	±5	1.0	50 mV
XL275-48 XL275-48 CS	400031-02-7 400031-01-9	V1	48	±3	5.7	200 mV
		V2	12	±5	1.0	80 mV
		V3	5sb	±5	1.0	50 mV
XL275-54 XL275-54 CS	400032-04-1	V1	54	±3	5.1	200 mV
		V2	12	±5	1.0	80 mV
		V3	5sb	±5	1.0	50 mV
XL275-56 XL275-56 CS	400032-02-5 400032-01-7	V1	56	±3	4.9	200 mV
		V2	12	±5	1.0	80 mV
		V3	5sb	±5	1.0	50 mV

CS = Current Sharing

Compliance:1

USA / Canada:

Safety: Underwriters Laboratories: UL 60950-1:2007 (2nd Edition) / C22.2 No. 60950-1-07 Safety of Information Technology Equipment (ITE)

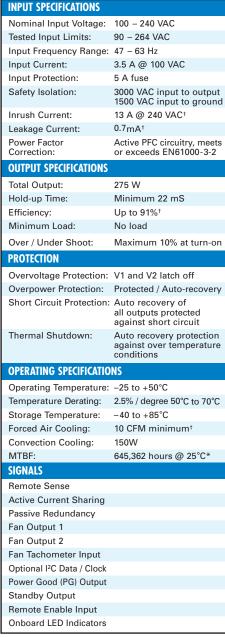
EMC: FCC part 15, subpart B

See Product Specification for additional information

Europe:

2006/95/EC - "Low Voltage (Safety) Directive" Demko: EN 60950-1:2006+A11:2009

2004/108/EC "Electromagnetic Compatibility (EMC) Directive"



- † See Product Specification
- * See MTBF Report for additional temperature values

International:

IEC 60950-1:2005 (2nd Edition) Safety of Information Technology Equipment

IEC 61204-3 Class B







