PARALIGHT Active Optical Cable Assemblies

PARALIGHT ACTIVE OPTICAL CABLE ASSEMBLIES FOR HIGH SPEED INTERCONNECTS

Product Facts

- 4 transmit and 4 receive channels at 5 Gb/s and 10 Gb/s per channel
- Industry standard (SFF-8470) electrical connector (aka InfiniBand 4X, IB 4X, CX4*, Fibre Channel) and QSFP Connector
- Internally terminated optics — no optical connector to clean
- Differential data I/O per InfiniBand version 1.2.1
- Asynchronous, internally AC coupled inputs and outputs
- Passively cooled design low thermal resistance heat path from chip to connector shell
- Small diameter cable (3.0mm)
- Light weight
- Tight bend radius
- * CX4 available in 5 Gb/s only.

Tyco Electronics' PARALIGHT active optical cable assemblies use state-of-the-art technology to provide cost effective high data throughput interconnects. The cables incorporate E/O and O/E conversion built into the connector shell to yield a dramatic improvement in PCB real estate utilization.

Using 850 nm VCSEL technology, the 5 Gb/s active cable assemblies will operate over a data rate of 2.5 to 5 Gb/s per lane with an aggregate data rate of 20 Gb/s in each direction. The 10 Gb/s active cable assemblies will operate over a data rate of 2.5 to 10 Gb/s per lane with an aggregate data rate of 40 Gb/s in each direction.

They are available in lengths up to 100 meters using 50 micron fiber. Longer lengths available upon request. The EOE circuitry is designed for use with 8B/10B encoded data streams, such as InfiniBand, Fibre Channel, and XAUI.

QSFP connector style supports connections for an I²C serial interface, which can be used to identify the product and performance capabilities.

Technical Document Product Specification 108-2330

FOR MORE INFORMATION

Technical Support

Internet: http://www.tycoelectronics.com http://www.tycoelectronics.com/fiberoptics

USA: 1-800-522-6752

Canada: 1-905-470-4425

Holland: 31-73-6246431

Japan: 81-44-844-8013

Dennis Hess, U.S. Director, Bus. Dev./ Prod. Mgmt. Phone: 1-717-986-7591 Email: dennis.hess@tycoelectronics.com

Twan Hultermans, Europe Dir., Prod. Mgmt. Phone: 31-73-624-6430 Email: t.hultermans@tycoelectronics.com

Yasuo Sasaki, Asia Dir., Business Dev. Phone: 81-44-844-8390 Email: sasaki.yasuo@tycoelectronics.com



Fibre Channel is a trademark of the Fibre Channel Industry Association. INFINIBAND is a trademark of the InfiniBand Trade Association. XAUI is a trademark of the 10Gigabit Ethernet Alliance XAUI Interoperability Group. PARALIGHT Active Optical Cable Assemblies



APPLICATIONS

- High Performance Computing Clusters
- Supercomputers
- High End Servers
- Mass Storage
- Metro Network Switch/Cross Connect
- High End Carrier Class Routers
- SDR, QDR and DDR InfiniBand Applications
- Other 2.5–10.0 Gb/s Applications (e.g. 10 Gb Fibre Channel or 10 Gig Ethernet XAUI on ports providing InfiniBand pinout 3.3 V power)

MECHANICAL/ENVIRONMENTAL

- Up to 100 meters longer lengths available upon request
- 25 mm bend radius
- Operating Case Temperature 0°C to 70°C
- Storage Temperature -40°C to 85°C

MATERIALS

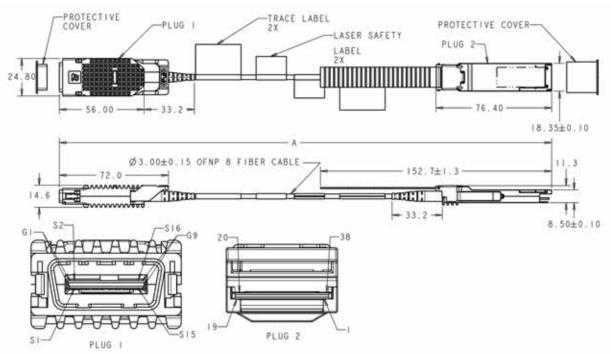
- OFNR/CSA-FT-6 (plenum) cable
- OFN-LS (LSZH rated) cable



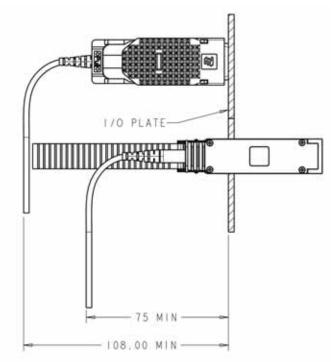


PRODUCT DIMENSIONS

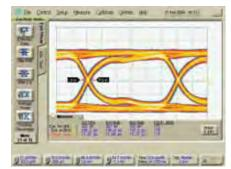
IB 4X to QSFP



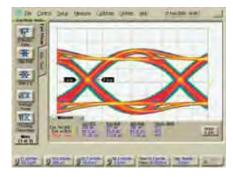
FRONT PANEL DOOR CLEARANCE



TYPICAL 5 Gb/s EYE DIAGRAM (PRBS2⁷-1 WITH CROSSTALK)



TYPICAL 10 Gb/s EYE DIAGRAM (PRBS2⁷-1 WITH CROSSTALK)





5 GB/S PART NUMBERS

| Length (meters) | Cable Type | 5 GB/S CX4*** Part Numbers | 5 GB/S CX4 to QSFP Part Numbers | 5 GB/S QSFP Part Numbers | 10 GB/S QSFP Part Numbers |
|--------------------|---------------|----------------------------------|---------------------------------------|--------------------------------|---------------------------------|
| 0 | OFNP** | 2064782-1 | 2064781-1 | 2064778-1 | 2064779-1 |
| 2 | LSZH* | 2064815-1 | 2064814-1 | 2064812-1 | 2064813-1 |
| 0 | OFNP** | 2064782-2 | 2064781-2 | 2064778-2 | 2064779-2 |
| 3 | LSZH* | 2064815-2 | 2064814-2 | 2064812-2 | 2064813-2 |
| | OFNP** | 2064782-3 | 2064781-3 | 2064778-3 | 2064779-3 |
| 5 | LSZH* | 2064815-3 | 2064814-3 | 2064812-3 | 2064813-3 |
| 40 | OFNP** | 2064782-4 | 2064781-4 | 2064778-4 | 2064779-4 |
| 10 | LSZH* | 2064815-4 | 2064814-4 | 2064812-4 | 2064813-4 |
| 45 | OFNP** | 2064782-5 | 2064781-5 | 2064778-5 | 2064779-5 |
| 15 | LSZH* | 2064815-5 | 2064814-5 | 2064812-5 | 2064813-5 |
| 20 | OFNP** | 2064782-6 | 2064781-6 | 2064778-6 | 2064779-6 |
| 20 | LSZH* | 2064815-6 | 2064814-6 | 2064812-6 | 2064813-6 |
| 05 | OFNP** | 2064782-7 | 2064781-7 | 2064778-7 | 2064779-7 |
| 25 | LSZH* | 2064815-7 | 2064814-7 | 2064812-7 | 2064813-7 |
| 20 | OFNP** | 2064782-8 | 2064781-8 | 2064778-8 | 2064779-8 |
| 30 | LSZH* | 2064815-8 | 2064814-8 | 2064812-8 | 2064813-8 |
| 40 | OFNP** | 2064782-9 | 2064781-9 | 2064778-9 | 2064779-9 |
| 40 | LSZH* | 2064815-9 | 2064814-9 | 2064812-9 | 2064813-9 |
| 50 | OFNP** | 1-2064782-0 | 1-2064781-0 | 1-2064778-0 | 1-2064779-0 |
| 50 | LSZH* | 1-2064815-0 | 1-2064814-0 | 1-2064812-0 | 1-2064813-0 |
| 100 | OFNP** | 1-2064782-1 | 1-2064781-1 | 1-2064778-1 | 1-2064779-1 |
| 100 | LSZH* | 1-2064815-1 | 1-2064814-1 | 1-2064812-1 | 1-2064813-1 |

*LSZH = Low Smoke Zero Halogen

**OFNP = Optical Fiber Nonconductive Plenum

***Also known as CX4 and SFF-8470

Note: Longer lengths available upon request.

Note: All part numbers are RoHS compliant.



5 GB/S SPECIFICATIONS

GENERAL SPECIFICATIONS

| Symbol | Parameter | Min. | Typical | Max. | Unit | Notes |
|--------|----------------------------|------|---------|------|------|-------|
| | Data Rate/Channel | 2.5 | _ | 5 | Gb/s | 1 |
| Тс | Operating Case Temperature | 0 | | 70 | °C | 2 |
| Vcc | Supply Voltage | 3.13 | 3.3 | 3.47 | V | |
| | Total Power Dissipation | _ | 1.3 | 1.5 | W | 3 |
| | Fiber Core Diameter | _ | 50 | | μm | |

1. Test pattern PRBS 2E7-1

2. Per End

3. Central office environment per GR-468-CORE

TRANSMITTER ELECTRICAL SPECIFICATIONS

| Symbol | Parameter | Min. | Typical | Max. | Unit | Notes |
|-----------|------------------------------|------|---------|------|------|-------|
| | Input Common Mode | 0 | — | Vcc | V | 1 |
| V_diff_IN | Differential data swing | 650 | _ | 1600 | mVpp | |
| Rin | Differential Input Impedance | 80 | 100 | 120 | Ω | |

1. Internally AC coupled.

RECEIVER ELECTRICAL SPECIFICATIONS

| Symbol | Parameter | Min. | Typical | Max. | Unit | Notes |
|------------------|-------------------------------|------|---------|------|------|-------|
| | Output Common Mode | — | — | _ | V | 1 |
| V_diff_OUT | Differential data swing | 200 | 300 | 1200 | mVpp | |
| Rout | Differential Output Impedance | _ | 100 | | Ω | |
| TJ | Total Jitter (p-p) | _ | | .42 | UI | 2 |
| ΔT ch-ch | Skew | _ | | 200 | ps | |

1. Internally AC Coupled.

2. Total jitter is specified at a BER of 10^-12 using PRBS 2^7-1.



10 GB/S SPECIFICATIONS

GENERAL SPECIFICATIONS

| Symbol | Parameter | Min. | Typical | Max. | Unit | Notes |
|--------|----------------------------|--------|---------|------|------|-------|
| Symbol | Parameter | P1111. | Турісаі | MdX. | Unit | Notes |
| | Data Rate/Channel | 2.5 | — | 10.0 | Gb/s | 1 |
| Tc | Operating Case Temperature | 0 | — | 70 | °C | 2 |
| Vcc | Supply Voltage | 3.13 | 3.3 | 3.47 | V | |
| | Total Power Dissipation | _ | 1.5 | 1.7 | W | 3 |
| | Fiber Core Diameter | _ | 50 | _ | μm | |

1. Test pattern PRBS 2E7-1

2. Per End

3. Central office environment per GR-468-CORE

TRANSMITTER ELECTRICAL SPECIFICATIONS

| Symbol | Parameter | Min. | Typical | Max. | Unit | Notes |
|-----------|------------------------------|------|---------|------|------|-------|
| | Input Common Mode | 0 | _ | Vcc | V | 1 |
| V_diff_IN | Differential data swing | 500 | — | 1600 | mVpp | |
| Rin | Differential Input Impedance | 80 | 100 | 120 | Ω | |

1. Internally AC coupled.

RECEIVER ELECTRICAL SPECIFICATIONS

| Symbol | Parameter | Min. | Typical | Max. | Unit | Notes |
|------------------|-------------------------------|------|---------|------|------|-------|
| | Output Common Mode | — | _ | _ | V | 1 |
| V_diff_OUT | Differential data swing | 200 | 300 | 1200 | mVpp | |
| Rout | Differential Output Impedance | _ | 100 | | Ω | |
| TJ | Total Jitter (p-p) | _ | _ | .42 | UI | 2 |
| ΔT ch-ch | Skew | _ | _ | 200 | ps | |

1. Internally AC Coupled.

2. Total jitter is specified at a BER of 10^-12 using PRBS 2^7-1.



MECHANICAL

| Symbol | Parameter | Value | Unit | Notes | |
|--------|----------------|-------|--------|-------|--|
| | Off Axis Load | 22.2 | N | | |
| | Retention Load | 89 | Ν | | |
| | Durability | 250 | cycles | | |

REGULATORY INFORMATION

| Symbol | Parameter | Compliance |
|--------|--|---|
| | Preliminary Eye Safety Classification ¹ | 1M |
| | Electrostatic Discharge (ESD), human body | JESD22-A114D, Class 1 (1000 volts), human body model. |

Optical energy contained within cable.

CAUTION: Do not cut optical cable. Viewing the cut fiber ends, especially with certain optical instruments (for example, eye loupes, magnifiers, and microscopes) may pose an eye hazard.

This product is classified as a Class 1M Laser product in accordance with IEC 60825-1:1993+A1+A2 and complies with 21CFR 1040.10 and 1040.11 except for deviations pursuant to laser notice N0. 50, dated 24-Jun-2007

Note: The TUV Bauartmark does not apply to LSZH assemplies

INVISIBLE LASER RADIATION DO NOT VIEW DIRECTLY WITH OPTICAL INSTRUMENTS "(MAGNIFIERS)" CLASS 1M LASER PRODUCT 840-850nm, 700uW



Disclaimer

While Tyco Electronics has made every reasonable effort to ensure the accuracy of the information in this document, Tyco Electronics does not guarantee that it is error-free, nor does Tyco Electronics make any other representation, warranty or guarantee that the information is accurate, correct, reliable or current.

Tyco Electronics reserves the right to make any adjustments to the information contained herein at any time without notice. Tyco Electronics expressly disclaims all implied warranties regarding the information contained herein, including, but not limited to, any implied warranties of merchantability or fitness for a particular purpose.

The dimensions in this document are for reference purposes only and are subject to change without notice. Specifications are subject to change without notice. Please consult Tyco Electronics for the latest dimensions and design specifications.

Restriction on the use of Hazardous Substances (RoHS)

At Tyco Electronics, we're ready to support your RoHS requirements. We've assessed more than 1.5 million end items/components for RoHS compliance, and issued new part numbers where any change was required to eliminate the restricted materials. Part numbers in this document are identified as:

RoHS Compliant — Part numbers in this document are RoHS Compliant, unless marked otherwise. These products comply with European Union Directive 2002/95/EC as amended 1 January 2006 that restricts the use of lead, mercury, cadmium, hexavalent chromium, PBB, and PBDE in certain electrical and electronic products sold into the EU as of 1 July 2006.

NOTE: For purposes of this Document, included within the definition of RoHS Compliant are products that are clearly "Out of Scope" of the RoHS Directive such as hand tools and other non-electrical accessories.

© Copyright 2009 Tyco Electronics Corporation. All Rights Reserved. PARALIGHT, TE LOGO and TYCO ELECTRONICS are trademarks. Fibre Channel is a trademark of the Fibre Channel Industry Association. INFINIBAND is a trademark of the InfiniBand Trade Association. XAUI is a trademark of the 10Gigabit Ethernet Alliance XAUI Interoperability Group. TUV is a trademark of TUV Rheinland of North America, Inc.

Other products, logos, and company names mentioned herein may be trademarks of their respective owners. Dimensions are in millimeters with inches (if shown) in brackets.

For more information, contact your Tyco Electronics sales engineer, call 1-800-522-6752, or visit our website at: http://www.tycoelectronics.com/fiberoptics. Specifications subject to change. 8-1773447-8-CIS-PDF-Revised 8/09 NOTE: Information regarding RoHS compliance is provided based on reasonable inquiry of our suppliers and represents our current actual knowledge based on the information provided by our suppliers. This information is subject to change. For latest compliance status, refer to our website referenced at right.

Getting the Information You Need

Our comprehensive on-line RoHS Customer Support Center provides a forum to answer your questions and support your RoHS needs. A RoHS FAQ (Frequently Asked Questions) is

available with links to more detailed information. You can also submit RoHS questions and receive a response within 24 hours during a normal work week. The Support Center also provides:

- Cross-Reference from Non-compliant to Compliant Products
- Ability to browse RoHS Compliant Products in our on-line catalog
- Downloadable Technical Data Customer Information Presentation
- More detailed information regarding the definitions used above
- So whatever your questions when it comes to RoHS, we have the answers at www.tycoelectronics.com/leadfree

