

2.8X0.8mm RIGHT ANGLE SMD CHIP LED **LAMP**

Part Number: AA2810AVWC1S White



ATTENTION OBSERVE PRECAUTIONS FOR HANDLING **ELECTROSTATIC** DISCHARGE SENSITIVE **DEVICES**

Features

- 2.8mmX0.8mm right angle SMT LED, 1.2mm thickness.
- Low power consumption.
- Ideal for backlight and indicator.
- Various colors and lens types available.
- Package: 2000pcs / reel.
- Moisture sensitivity level : level 3.
- RoHS compliant.

Description

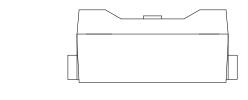
The source color devices are made with InGaN Light Emitting Diode.

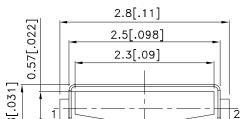
Static electricity and surge damage the LEDS.

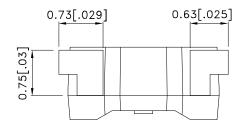
It is recommended to use a wrist band or anti-electrostatic glove when handling the LEDs.

All devices, equipment and machinery must be electrically grounded.

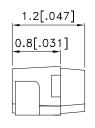
Package Dimensions

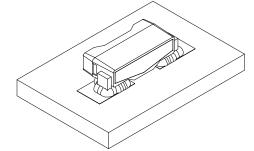












- 1. All dimensions are in millimeters (inches).
- 2. Tolerance is ±0.1(0.0039") unless otherwise noted.
- 3. The specifications, characteristics and technical data described in the datasheet are subject to change without prior notice.

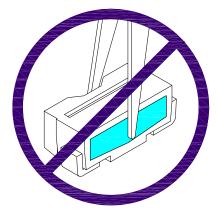
 4. The device has a single mounting surface. The device must be mounted according to the specifications.

SPEC NO: DSAK2448 **REV NO: V.5B** DATE: APR/13/2012 **PAGE: 1 OF 7** APPROVED: WYNEC CHECKED: Allen Liu DRAWN: F.Cui ERP: 1201005945

Handling Precautions

Compare to epoxy encapsulant that is hard and brittle, silicone is softer and flexible. Although its characteristic significantly reduces thermal stress, it is more susceptible to damage by external mechanical force. As a result, special handling precautions need to be observed during assembly using silicone encapsulated LED products. Failure to comply might leads to damage and premature failure of the LED.

1. Do not directly touch or handle the silicone lens surface. It may damage the internal circuitry.



2. As silicone encapsulation is permeable to gases, some corrosive substances such as H_2S might corrode silver plating of leadframe. Special care should be taken if an LED with silicone encapsulation is to be used near such substances.

SPEC NO: DSAK2448 REV NO: V.5B DATE: APR/13/2012 PAGE: 2 OF 7

APPROVED: WYNEC CHECKED: Allen Liu DRAWN: F.Cui ERP: 1201005945

Selection Guide

Part No.	Dice	Lens Type	lv (mcd) [2] @ 20mA		Viewing Angle [1]
		,	Min.	Тур.	201/2
AA2810AVWC1S	A2810AVWC1S White (InGaN)		1000	1500	110°

- 1. θ 1/2 is the angle from optical centerline where the luminous intensity is 1/2 of the optical peak value.
- Luminous intensity/ luminous Flux: +/-15%.
 Luminous intensity value is traceable to the CIE127-2007 compliant national standards.

Electrical / Optical Characteristics at TA=25°C

Symbol	Parameter	Device	Тур.	Max.	Units	Test Conditions
VF [1]	Forward Voltage	White	3.3	4.0	V	IF=20mA
lR	Reverse Current	White		50	uA	VR = 5V
X [2]	Chromoticity Coordinates	White	0.31			
Y [2]	Chromaticity Coordinates		0.31			
С	Capacitance	White	100		pF	VF=0V;f=1MHz

Notes:

- 1. Forward Voltage: +/-0.1V.
 2. Measurement tolerance of the chromaticity coordinates is ±0.01.

Absolute Maximum Ratings at TA=25°C

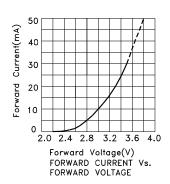
Parameter	White	Units		
Power dissipation	120	mW		
DC Forward Current	30	mA		
Peak Forward Current [1]	100	mA		
Reverse Voltage	5	V		
Operating Temperature	-40°C To +85°C			
Storage Temperature	-40°C To +85°C			

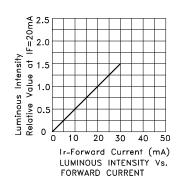
1. 1/10 Duty Cycle, 0.1ms Pulse Width.

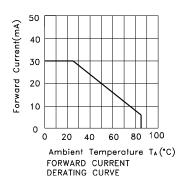
SPEC NO: DSAK2448 **REV NO: V.5B** DATE: APR/13/2012 PAGE: 3 OF 7 APPROVED: WYNEC **CHECKED: Allen Liu** DRAWN: F.Cui ERP: 1201005945

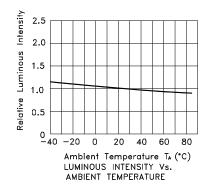
White

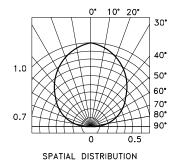
AA2810AVWC1S







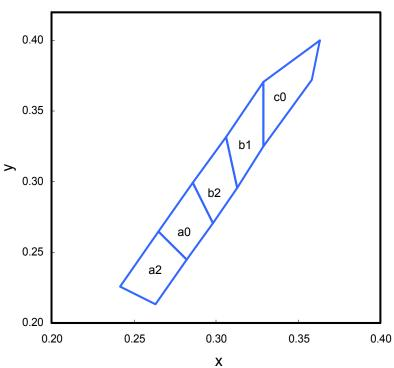




SPEC NO: DSAK2448 APPROVED: WYNEC REV NO: V.5B CHECKED: Allen Liu DATE: APR/13/2012 DRAWN: F.Cui PAGE: 4 OF 7 ERP: 1201005945

AA2810AVWC1S





	х	У		х	у		х	У
	0.263	0.213	а0	0.282	0.245	b2	0.298	0.271
a2	0.282	0.245		0.298	0.271		0.313	0.296
	0.265	0.265		0.286	0.299		0.306	0.332
	0.242	0.226		0.265	0.265		0.286	0.299
b1	0.313	0.296	c0	0.329	0.325			
	0.329	0.325		0.358	0.372			
	0.329	0.371		0.363	0.400			
	0.306	0.332		0.329	0.371			

Notes

Shipment may contain more than one chromaticity regions.

Orders for single chromaticity region are generally not accepted.

Measurement tolerance of the chromaticity coordinates is ±0.01.

SPEC NO: DSAK2448 REV NO: V.5B DATE: APR/13/2012 PAGE: 5 OF 7

APPROVED: WYNEC CHECKED: Allen Liu DRAWN: F.Cui ERP: 1201005945

AA2810AVWC1S

Reflow soldering is recommended and the soldering profile is shown below. Other soldering methods are not recommended as they might cause damage to the product.

Reflow Soldering Profile For Lead-free SMT Process.



- NOTES:

 1.We recommend the reflow temperature 245°C(+/-5°C). The maximum soldering temperature should be limited to 260°C.

 2.Don't cause stress to the epoxy resin while it is exposed to high temperature.

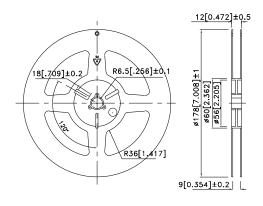
 3.Number of reflow process shall be 2 times or less.

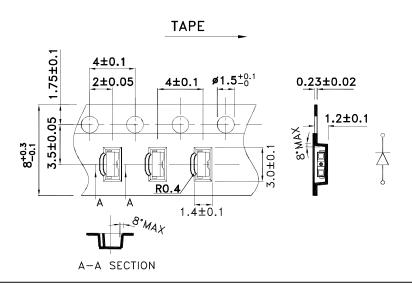
Recommended Soldering Pattern (Units: mm; Tolerance: ± 0.1)

0.5 0.5

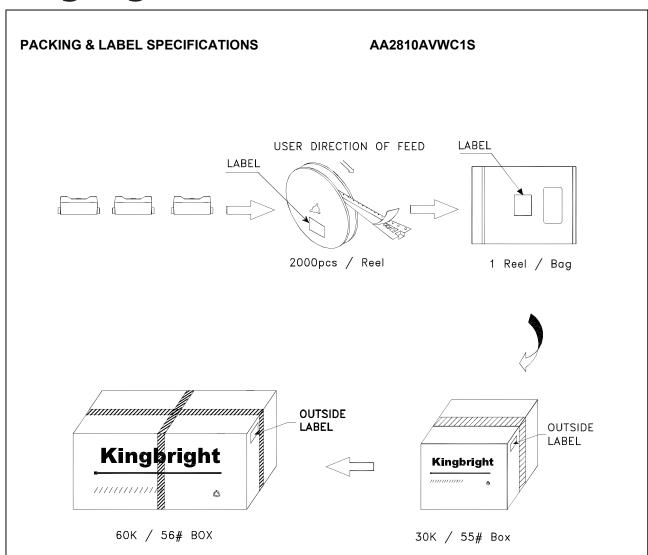
Tape Dimensions (Units: mm)

Reel Dimension





SPEC NO: DSAK2448 **REV NO: V.5B** DATE: APR/13/2012 PAGE: 6 OF 7 **APPROVED: WYNEC CHECKED: Allen Liu** DRAWN: F.Cui ERP: 1201005945





SPEC NO: DSAK2448 APPROVED: WYNEC REV NO: V.5B CHECKED: Allen Liu DATE: APR/13/2012 DRAWN: F.Cui PAGE: 7 OF 7 ERP: 1201005945