



FEATURES


- Small 8-pin DIP or SMT package
- 30ns typical acquisition time to ±0.01%, 40ns typical acquisition time to 0.005%
- 15ns typical sample-to-hold settling time to ±0.01%
- 100MHz small signal bandwidth
- -78dB feedthrough attenuation
- ±2 picoseconds aperture uncertainty
- 85mW typical, 135mW maximum power dissipation

GENERAL DESCRIPTION

DATEL's SHM-50 is a high-speed, highly accurate sample/hold designed for precision, high-speed analog signal processing applications. The SHM-50 features excellent dynamic specifications including a maximum acquisition time of only 40 nanoseconds for a 2V step to $\pm 0.01\%$.

Sample-to-hold settling time, to $\pm 0.01\%$ accuracy, is 20 nanoseconds maximum with an aperture uncertainty of ± 2 picoseconds.

The SHM-50 is a complete sample/hold circuit, containing a precision MOS hold capacitor and a MOSFET switching configuration which results in faster switching and better feedthrough attenuation. Additionally, a FET input amplifier design allows faster acquisition and settling times while maintaining a considerably lower droop rate.



INPUT/OUTPUT CONNECTIONS			
Pin	Function		
1	+5v Digital Supply		
2	S/H Control		
3	Analog Input		
4	Analog Return		
5	–5v Supply		
6	Analog Output		
7	+5v Analog Supply		
8	Power Ground		

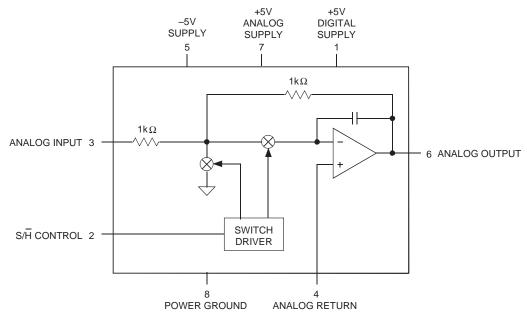


Figure 1. Functional Block Diagram

DATEL, Inc. 11 Cabot Boulevard, Mansfield, MA 02048-1151 USA • Tel: (508) 339-3000 • www.datel.com • e-mail: help@datel.com





Miniature, High-Speed, Complete ±0.05% Sample Hold Amplifiers

ABSOLUTE MAXIMUM RATINGS		
±5V Supply Voltages	±6.6V	
Analog Input	±4V	
Digital Input	-0.5V to +5.5V	
Output Current	±65 mA	

Functional Specifications

Apply over the operating temperature range with ±5Vdc unless otherwise specified.

ANALOG INPUT/OUTPUT	MIN.	TYP.	MAX.	UNITS
Input/Output Voltage Range	-3.5		+3.5	Volts
Input Impedance	0.0	1000	10.0	Ω
Output Current		1000	±65	mA
Output Impedance		0.1		Ω
Capacitive Load	100	250		
	100	230	_	pF
DIGITAL INPUT				
Input Logic Levels	. 2.0			Volto
Logic 1	+2.0	_	+5.0	Volts
Logic 0	0	_	+0.8	Volts
Loading				I .
Logic 1		_	+5	μA
Logic 0	_	_	- 5	μΑ
TRANSFER CHARACTERISTICS	3			
Gain		-1.5	_	V/V
Gain Error, +25°C		±0.05	±0.25	%
Linearity Error ①	_	±0.0035	±0.005	%FS
Sample Mode Offset , +25°C	_	±2	±7	mV
Sample-to-Hold Offset (Pedestal), +25°C ②	_	±30	60	mV
Gain Drift	_	±1	±15	ppm/°C
Sample Mode Offset Drift ①	_	±3	±15	ppm of FSR/°C
Sample-to-Hold Off.		. 5	. 20	nnm of ECD/OC
(Pedestal) Drift		±5	±20	ppm of FSR/°C
DYNAMIC CHARACTERISTICS				
Acquisition Time				
2V to ±0.005%FS (±100μV)				
+25°C	_	40	50	ns
-55 to +125°C	_	70	TBD	ns
2V to ±0.01%FS (±200μV)				
+25°C	_	30	40	ns
−55 to +125°C	_	40	50	ns
2V to ±0.1%FS (±2mV)	_	25	30	ns
Sample-to-Hold Settling Time				
2V to ±0.005%FS (±100μV)	_	15	25	ns
2V to ±0.01%FS (±200μV)	_	10	20	ns
Sample-to-Hold Transient	_	100	_	mVp-p
Aperture Delay Time	_	2	4	ns
Aperture Uncertainty (Jitter)	_	±2	±4	ps
Output Slew Rate	600	±650	_	V/µs
Small Signal BW (-3dB)	90	100	_	MHz
Output Droop			1	
+25°C	_	±0.2	±1.0	μV/nS
	+			μV/nS
0 to +70°C	_	±0.3	±1.0	μν/πο
0 to +70°C -55 to +125°C	_	±0.3 ±5.0	±1.0 ±12.0	μV/nS

POWER REQUIREMENTS	MIN.	TYP.	MAX.	UNITS
Voltage Range				
+5V Supply	+4.75	+5.0	+5.25	Volts
–5V Supply	-4.75	-5.0	-5.25	Volts
Power Supply Rejection Ratio	_	±0.5	±1	mV/V
Quiescent Current Drain				
+5V Analog Supply	_	+7	+12	mA
–5V Supply	_	-10	-15	mA
Power Consumption	_	85	135	mW
PHYSICAL/ENVIRONMENTAL				
Operating Temp. Range, Case				
SHM-50MC, GC	0 to +70°C			
SHM-50ME, GE	-40 to +100°C			
SHM-50MM, GM	−55 to +125°C			
Storage Temperature Range	−65 to +150°C			
Thermal Impedance				
θјс	15°C/W			
θса	35°C/W			
Package Type	8-pin ceramic DIP or SMT			

Footnotes:

- ① Full Scale (FS) = 2V. Full Scale Range (FSR) = 4V.
- 2 Sample-to-hold offset error (pedestal) is constant regardless of input/output level.

TECHNICAL NOTES

- All ground pins should be tied together and connected to system analog ground as close to the package as possible. It is recommended to use a ground plane under the device and solder ground pins directly to it. Take care to ensure that no ground potentials can exist between ground pins. A single +5V supply can be used for both +5V Digital Supply (pin 1) and +5V Analog Supply (pin 7).
- External 0.1µF to 4.7µF tantalum bypass capacitors are required in critical applications.
- A logic 1 on S/H puts the unit in the sample mode. A logic 0 puts the unit in
- Gain and offset adjusting can be accomplished using the external circuitry shown in Figure 2. Adjust offset with a OV input. Adjust gain with a ±FS input. Adjust so that the output in the hold mode matches the input.

DATEL, Inc. 11 Cabot Boulevard, Mansfield, MA 02048-1151 USA • Tel: (508) 339-3000 • www.datel.com • e-mail: help@datel.com



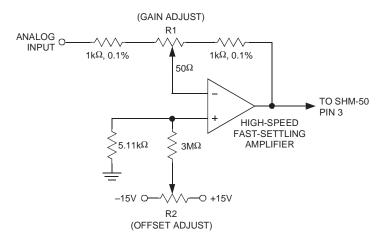


Figure 2. Offset and Gain Adjustments

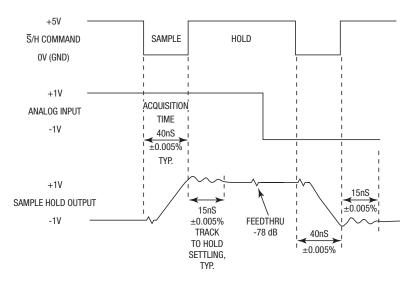


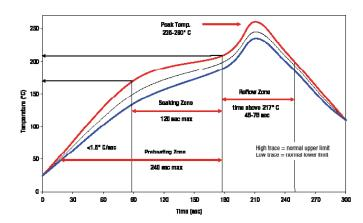
Figure 3. Timing Diagram

Soldering Guidelines

DATEL recommends the specifications below when installing these converters. These specifications vary depending on the solder type. Exceeding these specifications may cause damage to the product. Your production environment may differ therefore please thoroughly review these guidelines with your process engineers.

REFLOW SOLDER OPERATIONS FOR SURFACE-MOUNT PRODUCTS (SMT)				
For Sn/Ag/Cu based solders:				
Preheat Temperature	Less than 1 °C. per second			
Time over Liquidus	45 to 75 seconds			
Maximum Peak Temperature	260 °C.			
Cooling Rate	Less than 3 °C. per second			
For Sn/Pb based solders:				
Preheat Temperature	Less than 1 °C. per second			
Time over Liquidus	60 to 75 seconds			
Maximum Peak Temperature	235 °C.			
Cooling Rate	Less than 3 °C. per second			

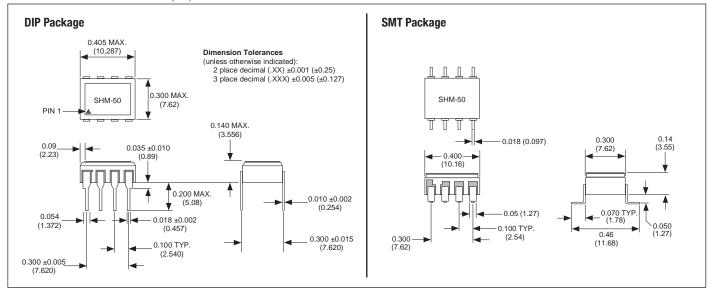
Recommended Lead-free Solder Reflow Profile



DATEL, Inc. 11 Cabot Boulevard, Mansfield, MA 02048-1151 USA • Tel: (508) 339-3000 • www.datel.com • e-mail: help@datel.com



MECHANICAL DIMENSIONS Inches (mm)



ISO 9001

ORDERING INFORMATION			
Model Number	Operating Temp. Range	Package	RoHS
SHM-50MC	0 to +70°C	DIP	No
SHM-50ME	-40 to +100°C	DIP	No
SHM-50MM	-55 to +125°C	DIP	No
SHM-50GC	0 to +70°C	SMT	No
SHM-50GE	-40 to +100°C	SMT	No
SHM-50GM	-55 to +125°C	SMT	No
SHM-50MC-C	0 to +70°C	DIP	Yes
SHM-50ME-C	-40 to +100°C	DIP	Yes
SHM-50MM-C	-55 to +125°C	DIP	Yes
SHM-50GC-C	0 to +70°C	SMT	Yes
SHM-50GE-C	-40 to +100°C	SMT	Yes
SHM-50GM-C	-55 to +125°C	SMT	Yes

For availability of high-reliability versions of the SHM-50, contact DATEL.

DATEL is a registered trademark of DATEL, Inc. 11 Cabot Boulevard, Mansfield, MA 02048-1151 USA ITAR and ISO 9001/14001 REGISTERED

DATEL, Inc. makes no representation that the use of its products in the circuits described herein, or the use of other technical information contained herein, will not infringe upon existing or future patent rights. The descriptions contained herein do not imply the granting of licenses to make, use, or sell equipment constructed in accordance therewith. Specifications are subject to change without notice.