# EAO – Your Expert Partner for Human Machine Interfaces

### 951F2000-00 - Stop switch

#### 951F2000-00 - Stop switch



Attention: The preview is based on a sample product. This can differ from your current configuration.

#### Mounting

Behind panel depth 55 mm

Mounting cut-out Ø 16 mm

Design raised

#### **Front**

Front shape round Front dimension Ø 24 mm

#### **Other Attributes**

Weight 0,018 kg

#### Operating-/Indication part

Lens optics opaque
Lens material Plastic
Lens colour red
Lens profile Mushroom
Lens illumination non-illuminative

#### **IP-Rating**

Front protection IP40

#### **Connection Method**

Terminal Solder 2.8 x 0.5 mm

#### **Actuator**

Switching action Maintained

#### **Switching element**

Switching current 5 A
Contacts 1 NC

Switching system Slow-make switching element

Contact material Silver Switching voltage 250 V AC

#### **Function**


Stop switch

e a o

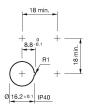
# EAO – Your Expert Partner for **Human Machine Interfaces**

## 951F2000-00 - Stop switch

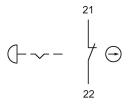
#### **Dimensions**



#### **Mounting cut-outs**



#### Wiring diagram



#### **Additional information**

Twist to unlock clockwise
Use the location strip no. 260-0020-00 for anti-twisting of the front bezel. At momentary position the overturning force is max. 60 Ncm.

Stand: 24.06.2018