





#### ■ Features

- Universal AC input / Full range
- Protections: Short circuit / Overload / Over voltage
   / Over temperature
- · Cooling by free air convection
- · Can be installed on DIN rail TS-35/7.5 or 15
- UL 508 (industrial control equipment) approved
- EN61000-6-2(EN50082-2) industrial immunity level
- 100% full load burn-in test
- · 2 years warranty

## Applications

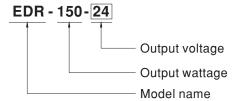
- Industrial control system
- Semiconductor fabrication equipment
- Factory automation
- · Electro-mechanical apparatus

#### Description

EDR-150-24 is one economical slim DIN rail power supply series, providing up to 156W at 230VAC input. This series is adapt to be installed on TS-35/7.5 or TS-35/15 mounting rails. The body is designed 40mm in width, which allows space saving inside the cabinets. The entire series adopts the full range AC input from 90VAC to 264VAC and conforms to EN61000-3-2( $\leq$ 80% Load), the norm the European Union regulates for harmonic current.

EDR-150-24 is designed with metal housing that enhances the unit's power dissipation. With working efficiency up to 87%, the entire series can operate at the ambient temperature between -20 $^{\circ}$ C and 60 $^{\circ}$ C under air convection. It is equipped with constant current mode for over-load protection, fitting various inductive or capacitive applications. The complete protection functions and relevant certificates for industrial control apparatus (UL508, TUV EN60950-1, and etc.) make EDR-150-24 a very competitive power supply solution for industrial applications.

# **■** Model Encoding



File Name: EDR-150-24-SPEC 2015-10-29

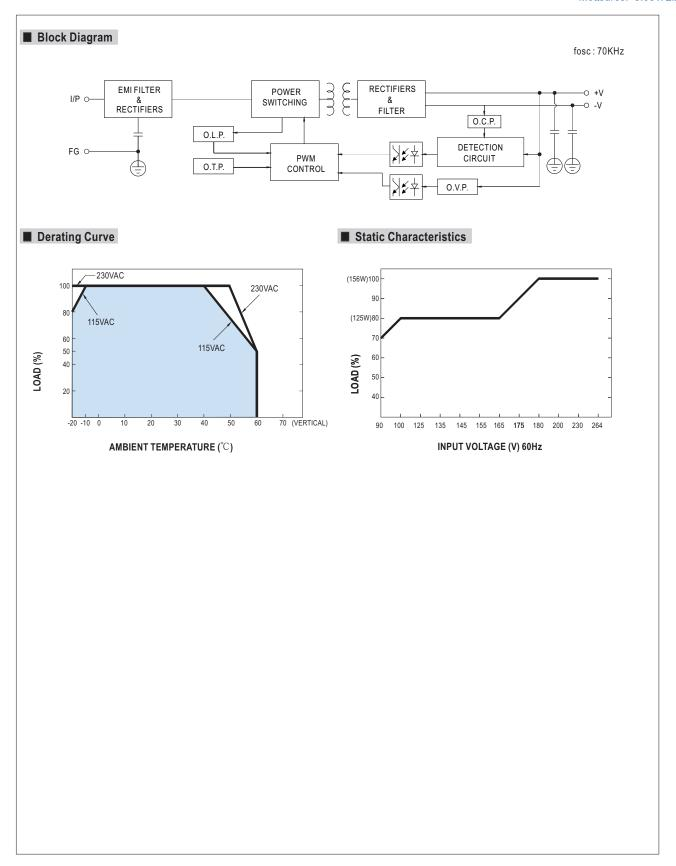


### **SPECIFICATION**

MODEL		EDR-150-24
ОИТРИТ	DC VOLTAGE	24V
	RATED CURRENT	6.5A / 230VAC 5.2A / 115VAC
	CURRENT RANGE	0~6.5A/230VAC 0~5.2A/115VAC
	RATED POWER	156W / 230VAC 125W / 115VAC
	RIPPLE & NOISE (max.) Note.2	150mVp-p
	VOLTAGE ADJ. RANGE	24~28V
	VOLTAGE TOLERANCE Note.3	±1.0%
	LINE REGULATION	±0.5%
	LOAD REGULATION	±1.0%
	SETUP, RISE TIME	1500ms, 60ms/230VAC 3000ms, 60ms/115VAC at full load
	HOLD UP TIME (Typ.)	16ms/230VAC 10ms/115VAC at full load
INPUT		90 ~ 264VAC 127 ~ 370VDC [DC input operation possible by connecting AC/L(+), AC/N(-)]
	FREQUENCY RANGE	47 ~ 63Hz
	EFFICIENCY (Typ.)	87%
	AC CURRENT (Typ.)	2.6A/115VAC 1.7A/230VAC
	INRUSH CURRENT (Typ.)	20A/115VAC 35A/230VAC
	LEAKAGE CURRENT	<1mA/240VAC
PROTECTION	OVERLOAD Note.7	105 ~ 130% rated output power
		Protection type: Constant current limiting, recovers automatically after fault condition is removed / 230VAC
		105 ~ 150% rated output power
		Protection type: Constant current limiting, recovers automatically after fault condition is removed / 115VAC
	OVED VOLTACE	29 ~ 33V
	OVER VOLTAGE	Protection type : Shut down o/p voltage, re-power on to recover
	OVER TEMPERATURE	Shut down o/p voltage, re-power on to recover
ENVIRONMENT	WORKING TEMP.	-20 ~ +60 °C (Refer to "Derating Curve")
	WORKING HUMIDITY	20 ~ 95% RH non-condensing
	STORAGE TEMP., HUMIDITY	-40 ~ +85°C, 10 ~ 95% RH
	TEMP. COEFFICIENT	±0.03%/°C (0~50°C)
	VIBRATION	Component: 10 ~ 500Hz, 2G 10min./1cycle, 60min. each along X, Y, Z axes; Mounting: Compliance to IEC60068-2-6
	SAFETY STANDARDS	UI508, TUV EN60950-1 approved;(meet EN60204-1)
SAFETY &	WITHSTAND VOLTAGE	I/P-O/P:3KVAC I/P-FG:2KVAC O/P-FG:0.5KVAC
EMC	ISOLATION RESISTANCE	I/P-O/P, I/P-FG, O/P-FG:>100M Ohms / 500VDC / 25°C / 70% RH
(Note 4)	EMC EMISSION	Compliance to EN55022 (CISPR22) Class A, EN61000-3-2, Class A (≦80% Load), EN61000-3-3
	EMC IMMUNITY	Compliance to EN61000-4-2,3,4,5,6,8,11, EN55024, EN61000-6-2 (EN50082-2), heavy industry level, criteria A
OTHERS	MTBF	472.5K hrs min. MIL-HDBK-217F (25°C)
	DIMENSION	40*125.2*113.5mm (W*H*D)
	PACKING	0.6Kg; 20pcs/13Kg/1.16CUFT
NOTE		lly mentioned are measured at 230VAC input, rated load and 25°C of ambient temperature.
		ed at 20MHz of bandwidth by using a 12" twisted pair-wire terminated with a 0.1uf & 47uf parallel capacitor.
	· ·	tolerance, line regulation and load regulation.  lered a component which will be installed into a final equipment. The final equipment must be re-confirmed that it still meets
	EMC directives.	iorea a component milion will be installed into a linal equipment. The linal equipment must be re-confirmed that it sulf meets
		nm on top, 20mm on the bottom, 5mm on the left and right side are recommended when loaded permanently with full power
		s is a heat source, 15mm clearance is recommended.
	6. Derating may be needed un	nder low input voltage. Please check the derating curve for more details.
	7 Hiccup mode at 90~100VA	C, recovers automatically after fault condition is removed.

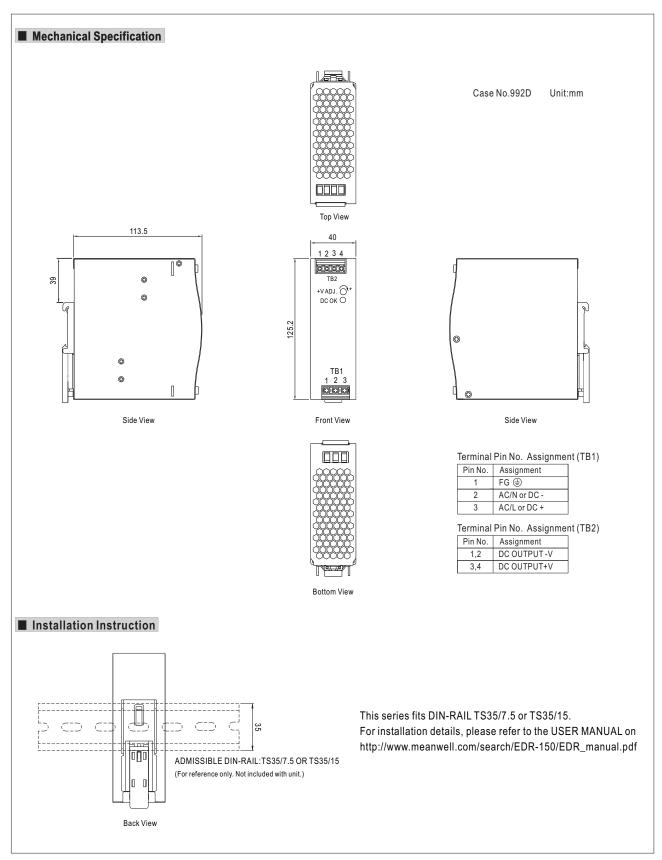
File Name:EDR-150-24-SPEC 2015-10-29





File Name:EDR-150-24-SPEC 2015-10-29





File Name:EDR-150-24-SPEC 2015-10-29