

SURFACE MOUNT DISPLAY

Part Number: ACDA56-41SRWA-F01

Super Bright Red

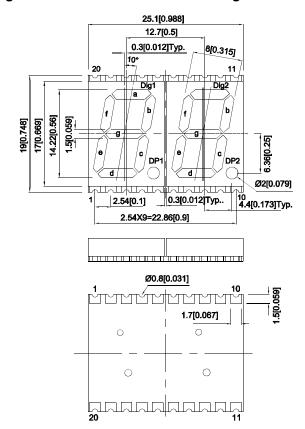
Features

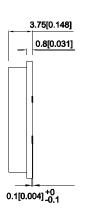
- 0.56 inch digit height.
- Low current operation.
- Excellent character appearance.
- Mechanically rugged.
- Gray face, white segment.
- Package: 200pcs/ reel.
- Moisture sensitivity level : level 2a.
- RoHS compliant.

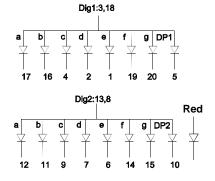
Description

The Super Bright Red source color devices are made with Gallium Aluminum Arsenide Red Light Emitting Diode.

Package Dimensions& Internal Circuit Diagram











- 1. All dimensions are in millimeters (inches), Tolerance is ±0.25(0.01")unless otherwise noted.
- 2. The specifications, characteristics and technical data described in the datasheet are subject to change without prior notice.

 3. The gap between the reflector and PCB shall not exceed 0.25mm.

SPEC NO: DSAG0245 **REV NO: V.10A DATE: DEC/24/2015** PAGE: 1 OF 5 APPROVED: Wynec **CHECKED:** Joe Lee DRAWN: M.Liu ERP: 1352000296

Selection Guide

Part No.	Emitting Color (Material)	Lens Type	lv (ucd) [1] @ 10mA		Description
			Min.	Тур.	
ACDA56-41SRWA-F01	Super Bright Red (GaAlAs)	White Diffused	9000	26000	Common Anode, Rt. Hand Decimal.
			*3600	*7200	

- 1. Luminous intensity/ luminous Flux: +/-15%.

 * Luminous intensity value is traceable to the CIE127-2007 compliant national standards.

Electrical / Optical Characteristics at TA=25°C

Symbol	Parameter	Emitting Color	Тур.	Max.	Units	Test Conditions
λpeak	Peak Wavelength	Super Bright Red	655		nm	IF=10mA
λD [1]	Dominant Wavelength	Super Bright Red	640		nm	IF=10mA
Δλ1/2	Spectral Line Half-width	Super Bright Red	20		nm	IF=10mA
С	Capacitance	Super Bright Red	45		pF	VF=0V;f=1MHz
VF [2]	Forward Voltage	Super Bright Red	1.8	2.5	V	IF=10mA
lr	Reverse Current	Super Bright Red		10	uA	V _R =5V

- Notes:

 1. Wavelength: +/-1nm.

 2. Forward Voltage: +/-0.1V.

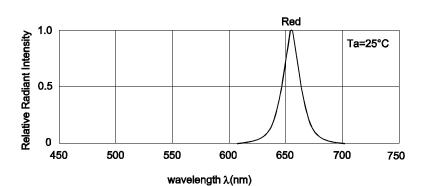
 3. Wavelength value is traceable to the CIE127-2007 compliant national standards.
- Excess driving current and / or operating temperature higher than recommended conditions may result in severe light degradation or premature failure.

Absolute Maximum Ratings at TA=25°C

Parameter	Values	Units	
Power dissipation	75	mW	
DC Forward Current	30	mA	
Peak Forward Current [1]	155	mA	
Reverse Voltage	5	V	
Operating / Storage Temperature	-40°C To +85°C		

Note: 1. 1/10 Duty Cycle, 0.1ms Pulse Width.

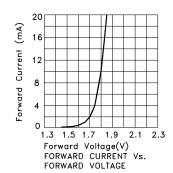
SPEC NO: DSAG0245 **REV NO: V.10A DATE: DEC/24/2015** PAGE: 2 OF 5 APPROVED: Wynec **CHECKED:** Joe Lee DRAWN: M.Liu ERP: 1352000296

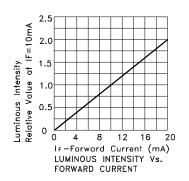


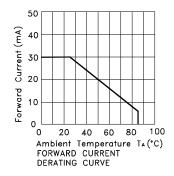
Relative Intensity Vs. Wavelength

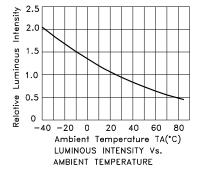
Super Bright Red

ACDA56-41SRWA-F01



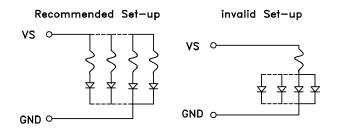






CIRCUIT DESIGN NOTES

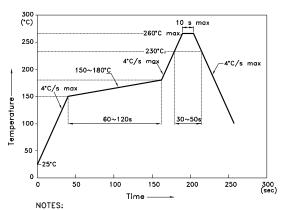
- 1.Protective current—limiting resistors may be necessary to operate the Displays.
- 2.LEDs mounted in parallel should each be placed in series with its own current—limiting resistor.



SPEC NO: DSAG0245 APPROVED: Wynec REV NO: V.10A CHECKED: Joe Lee DATE: DEC/24/2015 DRAWN: M.Liu PAGE: 3 OF 5 ERP: 1352000296

ACDA56-41SRWA-F01

Reflow Soldering Profile For Lead-free SMT Process.

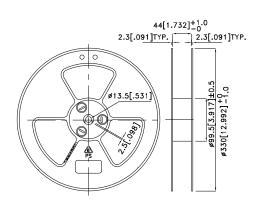


- 1.We recommend the reflow temperature 245°C(+/-5°C).The maximum soldering temperature should be limited to 260°C. 2.Don't cause stress to the epoxy resin while it is exposed to high temperature.
 3.Number of reflow process shall be 2 times or less.

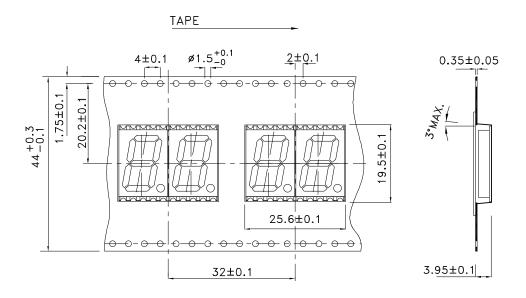
Recommended Soldering Pattern (Units: mm; Tolerance: ± 0.15)

2.54X9 = 22.862.54

Reel Dimension



Tape Specifications (Units: mm)



SPEC NO: DSAG0245 APPROVED: Wynec

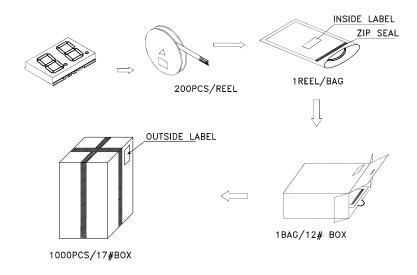
REV NO: V.10A CHECKED: Joe Lee

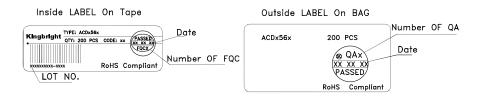
DATE: DEC/24/2015 DRAWN: M.Liu

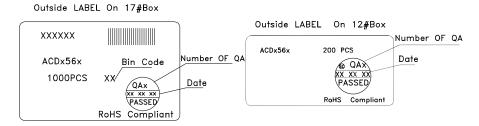
PAGE: 4 OF 5 ERP: 1352000296

PACKING & LABEL SPECIFICATIONS

ACDA56-41SRWA-F01







Terms and conditions for the usage of this document

- 1. The information included in this document reflects representative usage scenarios and is intended for technical reference only.
- 2. The part number, type, and specifications mentioned in this document are subject to future change and improvement without notice. Before production usage customer should refer to the latest datasheet for the updated specifications.
- 3. When using the products referenced in this document, please make sure the product is being operated within the environmental and electrical limits specified in the datasheet. If customer usage exceeds the specified limits, Kingbright will not be responsible for any subsequent issues.
- 4. The information in this document applies to typical usage in consumer electronics applications. If customer's application has special reliability requirements or have life-threatening liabilities, such as automotive or medical usage, please consult with Kingbright representative for further assistance.
- 5. The contents and information of this document may not be reproduced or re-transmitted without permission by Kingbright.
- 6. All design applications should refer to Kingbright application notes available at http://www.KingbrightUSA.com/ApplicationNotes

 SPEC NO: DSAG0245
 REV NO: V.10A
 DATE: DEC/24/2015
 PAGE: 5 OF 5

 APPROVED: Wynec
 CHECKED: Joe Lee
 DRAWN: M.Liu
 ERP: 1352000296