② E 小A Thermal automotive Mini-CBE 1620-...

Description

Single pole, thermal miniaturised circuit breaker designed for automotive applications. Fits into fuse blocks designed to ISO 8820-3, Type F.

Automatic reset (for DC 12 V only) and open circuit (modified reset to SAE) version optional. Open circuit version ensures contacts staying open as long as power is on. The circuit breaker will reset after the load is removed. Particularly suitable for installation in inaccessible locations.

Current ratings correspond to those of blade fuses. Clear colour coding of the ratings: blade fuse and circuit breaker of the same colour have the same rating.

Meets the requirements of SAE J553.

US patent number: US 8,576,042,B2

Typical applications

Protection of electrical systems of passenger cars, trucks, buses, watercraft, extra low voltage wiring systems.


Ordering information

Туре	No.										
1620	single pole thermal Mini-CBE with standard characteristic curve										
	Version, according to SAE J553										
	1 type 1, DC 12 V automatic reset										
	2 type 2, DC 12 V modified reset										
	3 type 3, DC 24 V with reset button										
	3H type 3*, DC 24 V with reset button and manual release fac										
	Current ratings										
		5	7.5	10	15	20	25	30	Α		
		T									

1620 - 1 - 10 A ordering example

Current ratings, typical voltage drop values and colour coding

Current rating (A)	Voltage drop (mV)	Housing cap colour
5	< 150	light brown
7.5	< 150	brown
10	< 150	red
15	< 150	blue
20	< 150	yellow
25	< 150	white
30	< 150	light green



Technical data

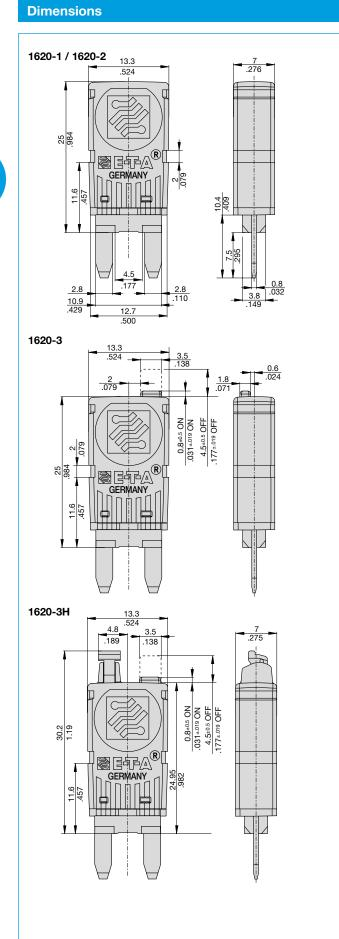
Voltage rating	1620-1/-2: DC 12 V
Max. voltage rating	1620-3/-3H: DC 12 V, DC 24 V 1620-1/-2: DC 14.5 V
Max. Voltage fatting	1620-3/-3H: DC 29.0 V
Current ratings	DC 12 V: 530 A
e an ent rainige	DC 24 V: 525 A
Service short-circuit	
breaking capacity	300 operations at 2 x I _N
Ambient temperature	-40+85 °C (-40+185 °F)
	(for higher temperatures please enquire)
Reset period for 1620-1	
(at 23 °C)	≤ 15 s
Reset period for 1620-2	
(at 23 °C) after 5 sec at	
rated voltage	< 35 s
Degree of protection	
(IEC 60529)	operating area IP40 (-3)
	operating area IP50 (-1, -2)
	terminal area IP00
Ultimate short-circuit	
breaking capacity	≥ 3 break operations at 150 A, or
3	≥ 1 break operation at 2,000 Å
Vibration	10 g (57-500 Hz), ± 0.38 mm (10-57 Hz)
	to IEC 60068-2-6, test Fc
	10 frequency cycles/axis
	SAE-J553, Step No. 14, § 4.2.7.1.5
Shock	50 g (11 ms)
	to IEC 60068-2-27, test Ea
	SAE-J553, Step No. 14, § 4.2.7.1.6
Corrosion	48 hrs in 5 % salt mist,
	to IEC 60068-2-11, test Ka
	SAE-J553, Step No. 14, § 4.2.7.1.3
Humidity	240 hrs in 95 % RH,
-	to IEC 60068-2-78, test Cab
	SAE-J553, Step No. 14, § 4.2.7.1.2
Mass	approx. 3 g

Caution:

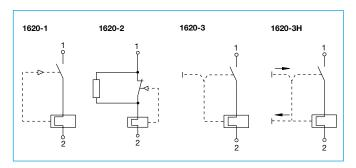
It is good practice to switch off the vehicle's ignition system before manually releasing or re-setting the circuit breaker. Free travel of the reset button must be ensured! Please ensure to push in the actuator smoothly and completely.

Depending on the socket used and with the 30 A device carrying a full load, the temperatures at the terminals may rise above the allowed SAE value.

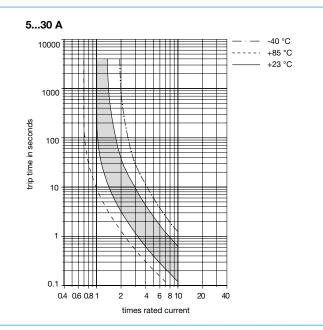
② E 示 A Thermal automotive Mini-CBE 1620-...



Internal connection diagrams



Typical time/current characteristic curve at +23 °C / +73.4 °F



The time/current characteristic curve depends on the ambient temperature prevailing. In order to eliminate nuisance tripping, please multiply the circuit breaker current ratings by the derating factor shown below. See also section Technical information.

Ambient temperature °F	-40	-22	-4	+14	+32	+50
Ambient temperature °C	-40	-30	-20	-10	0	+10
Derating factor	0.73	0.78	0.82	0.86	0.91	0.95
Ambient temperature °F	+73.4	+104	+122	+140	+158	+185
Ambient temperature °C	+23	+40	+50	+60	+70	+85
Derating factor	1	1.09	1.16	1.25	1.33	1.43

This ist a metric design and millimeter dimensions take precedence (mm inch)

All dimensions without tolerances are for reference only. In the interest of improved design, performance and cost effectiveness the right to make changes in these specifications without notice is reserved. Product markings may not be exactly as the ordering codes. Errors and omissions excepted.