



December 2015



- The Pletronics' SM20S Series is a miniature surface mount crystal.
- The package is ideal for automated surface mount assembly and reflow practices.
- · Tape and Reel packaging

- 32.768 KHz only
- 3.8 x 8 mm 4 pad
- XY Cut Crystal

### Pletronics Inc. certifies this device is in accordance with the RoHS (2002/95/EC) and WEEE (2002/96/EC) directives.

Pletronics Inc. guarantees the device does not contain the following: Cadmium, Hexavalent Chromium, Lead, Mercury, PBB's, PBDE's

Weight of the Device: 0.118 grams

Moisture Sensitivity Level: 1 As defined in J-STD-020C

Second Level Interconnect code: e3

#### **Part Number:**

SM20S	- 32.768K	- 6PF	-XX	
				Internal code or blank
				Load Capacitance Blank = 12.5pF 6 = 6pF
				Nominal Frequency in KHz
				Model Number

#### **Reliability: Environmental Compliance**

Parameter	Condition		
Mechanical Shock	MIL-STD-883 Method 2002, Condition A		
Vibration	MIL-STD-883 Method 2007, Condition A		
Solderability	MIL-STD-883 Method 2003		
Thermal Shock	MIL-STD-883 Method 1011, Condition A		

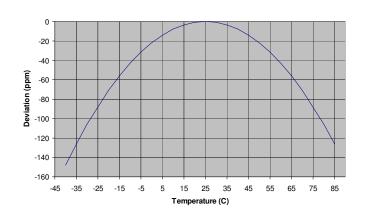


### **SM20S Series** Low Frequency Crystal December 2015

#### **Electrical Specification:**

Item	Min Max		Unit	Condition	
Frequency	32.768		kHz		
Calibration Frequency Tolerance	-20	+20	ppm	at +25°C	
Equivalent Series Resistance	-	50K	Ohms		
Drive Level	-1	1.0	uW		
Turn Over Temperature	20	30	°C	Nominal is 25°C	
Temperature Coefficient	-0.	035	ppm/°C²	typical	
Q Factor	50000		Q		
Shunt Capacitance	1.0		pF	Pin to Pin Capacitance, typical	
Motional Capacitance	1	1.9		typical	
Aging (for first year)	-5	-5 +5		at 25°C <u>+</u> 3°C	
Insulation Resistance	500M		Ohms	at 100V DC	
Crystal Cut				XY Cut	
Operating Temperature Range	-40 +85		°C		
Storage Temperature Range	-55 +125		°C		
Shock Resistance	-10 +10		ppm		
Vibration Resistance	-5	+5	ppm		
Reflow Resistance -5 +5		ppm			

#### **XY Crystal Frequency** versus Temperature **Typical Performance:**

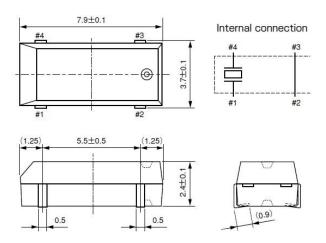


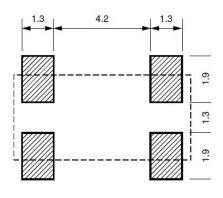
www.pletronics.com 425-776-1880



December 2015

#### Mechanical:





#### Dimensions specified are typical

#### **Package Labeling**

Label is 1" x 2.6" (25.4mm x 66.7mm) Font is Courier New Bar code is 39-Full ASCII



Label is 1" x 2.6" (25.4mm x 66.7mm) Font is Arial

Pb Free
2nd LvL Interconnect
Category=e3
Max Safe Temp=260C for 10s 2X Max

#### **Part Marking:**

- · Marking consists of an internal manufacturing date code
- Orientation of marking may be mixed on the tape
- · Traceability of part's specification is lost once removed from reel

#### Layout and application information

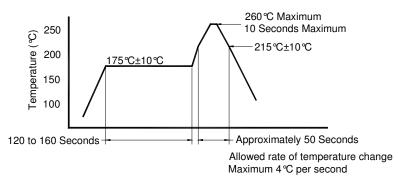
- Trace lengths to the crystal should be kept as short as possible.
- · The crystal connections are sensitive to noise.

www.pletronics.com 425-776-1880 3



December 2015

#### Reflow Cycle (typical for lead free processing)



The part may be reflowed 2 times without degradation.

#### Tape and Reel: available for quantities of 3000 per reel

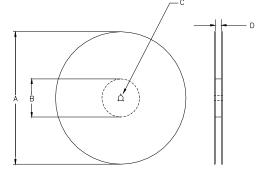
Constant Dimensions Table 1								
Tape Size	D0	D1 Min	E1	P0	P2	S1 Min	T Max	T1 Max
8mm		1.0			2.0			
12mm	1.5	1.5	1.75	4.0	<u>+</u> 0.05			
16mm	+0.1 -0.0	1.5	<u>+</u> 0.1	<u>+</u> 0.1	2.0	0.6	0.25	0.1
24mm		1.5			<u>+</u> 0.1			

Variable Dimensions Table 2								
Tape Size	B1 Max	E2 Min	F	P1	T2 Max	W Max	Ao, Bo & Ko	
16 mm	12.1	14.25	5.5 <u>+</u> 0.1	8.0 <u>+</u> 0.1	1.2	12.3	Note 1	

Note 1: Embossed cavity to conform to EIA-481-B

Dimensions in mm

Not to scale



CO KC KC	AO P1  EMBOSSMENT FOR CAVITY SIZE SEE NOTE 1
	USER DIRECTION OF UNREELING

					_
		REE			
Α	inches	7.0	10.0	13.0	
	mm	177.8	254.0	330.2	
В	inches	2.50	4.00	3.75	
	mm	63.5	101.6	95.3	Tape Width
С	mm	13	Widti		
D	mm	16.4 +2.0 -0.0	16.4 +2.0 -0.0	16.4 +2.0 -0.0	16.0
	mm			24.4 +2.0 -0.0	24.0
	mm			32.4 +2.0 -0.0	32.0

Reel dimensions may vary from the above

www.pletronics.com 425-776-1880 4



December 2015

#### **IMPORTANT NOTICE**

Pletronics Incorporated (PLE) reserves the right to make corrections, improvements, modifications and other changes to this product at anytime. PLE reserves the right to discontinue any product or service without notice. Customers are responsible for obtaining the latest relevant information before placing orders and should verify that such information is current and complete. All products are sold subject to PLE's terms and conditions of sale supplied at the time of order acknowledgment.

PLE warrants performance of this product to the specifications applicable at the time of sale in accordance with PLE's limited warranty. Testing and other quality control techniques are used to the extent PLE deems necessary to support this warranty. Except where mandated by specific contractual documents, testing of all parameters of each product is not necessarily performed.

PLE assumes no liability for application assistance or customer product design. Customers are responsible for their products and applications using PLE components. To minimize the risks associated with the customer products and applications, customers should provide adequate design and operating safeguards.

PLE products are not designed, intended, authorized or warranted to be suitable for use in life support applications, devices or systems or other critical applications that may involve potential risks of death, personal injury or severe property or environmental damage. Inclusion of PLE products in such applications is understood to be fully at the risk of the customer. Use of PLE products in such applications requires the written approval of an appropriate PLE officer. Questions concerning potential risk applications should be directed to PLE.

PLE does not warrant or represent that any license, either express or implied, is granted under any PLE patent right, copyright, artwork or other intellectual property right relating to any combination, machine or process which PLE product or services are used. Information published by PLE regarding third-party products or services does not constitute a license from PLE to use such products or services or a warranty or endorsement thereof. Use of such information may require a license from a third party under the patents or other intellectual property of the third party, or a license from PLE under the patents or other intellectual property of PLE.

Reproduction of information in PLE data sheets or web site is permissible only if the reproduction is without alteration and is accompanied by associated warranties, conditions, limitations and notices. Reproduction of this information with alteration is an unfair and deceptive business practice. PLE is not responsible or liable for such altered documents.

Resale of PLE products or services with statements different from or beyond the parameters stated by PLE for that product or service voids all express and implied warranties for the associated PLE product or service and is an unfair or deceptive business practice. PLE is not responsible for any such statements.

#### Contacting Pletronics Inc.

Pletronics Inc. Tel: 425-776-1880 19013 36<sup>th</sup> Ave. W, Suite H Fax: 425-776-2760

Lynnwood, WA 98036-5761 USA E-mail: ple-sales@pletronics.com

URL: www.pletronics.com

Copyright © 2005, 2006, Pletronics Inc.

www.pletronics.com 425-776-1880 5